Dbitwarden Help Center Article

SECURITY

Versioning

View in the help center: https://bitwarden.com/help/versioning/

D bitwarden

Versioning

Currently Bitwarden clients and server use a yyyy.mm.r convention, indicating, for example, that 2022.5.0 is the base release (.0) of May (.5.) 2022 (2022.). If subsequent hotfixes are released, for example, they would be 2022.5.1, 2022.5.2, and so on.

Initial monthly releases (those ending in .0) are shared across all clients and server, but clients and server may deviate as some get hotfixes (.1s, .2s, and so on) while others don't.

This hasn't always been the case, though. Prior to May 2022, clients and server each had different versioning systems. If you're using a client or server with a version 1.xx.x or 2.xx.x, you're using an old version.

(i) Note

When Bitwarden drops support of a version, the entire release and all previous versions will also no longer be supported.

Self-hosted server version

To find your self-hosted server's version, log in to the System Administrator Portal. Server and Web versions will be listed on the dashboard. If the Installed versions don't match the Latest versions, update your server:

Admin Users	Organizations	Docs	
--------------------	---------------	------	--

Log Out

Dashboard

Welcome to the Bitwarden System Administration Portal.

VERSION

Server Installed	2022.9.1 🗸	Check for Server updates
Server Latest	2022.9.1	Check for Web updates How do I update?
Web Installed	2022.9.1 🗸	
Web Latest	2022.9.1	

Self-hosted server version

You can also check the bitwarden.sh/bitwarden.ps1 file to see which versions are installed. Running updateself will update these if newer versions are available, and running update will update Bitwarden containers based on what's listed in the .sh/.ps1 file.

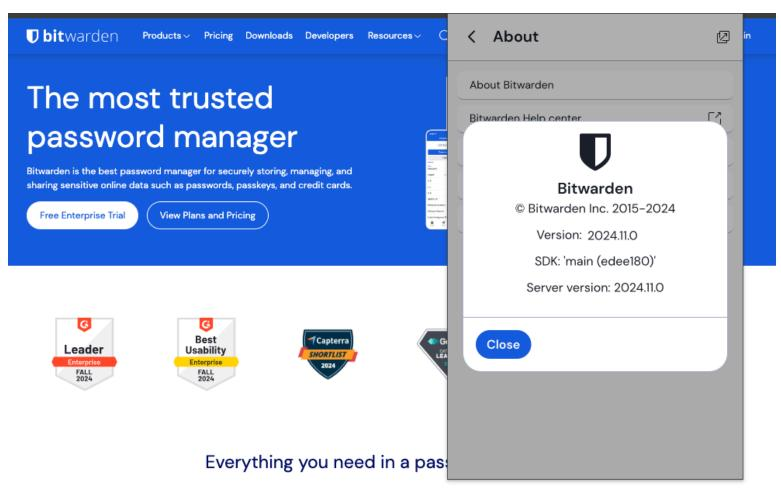
Client version

To get a client application's version:

\Rightarrow Browser extension

Navigate to the **\clubsuit Settings** tab and select **About** \rightarrow **About Bitwarden**:

D bitwarden




Browser extension version

⇒Desktop app

On Windows, select **Help** \ominus **About Bitwarden**. On macOS, select **Bitwarden** \ominus **About Bitwarden**:

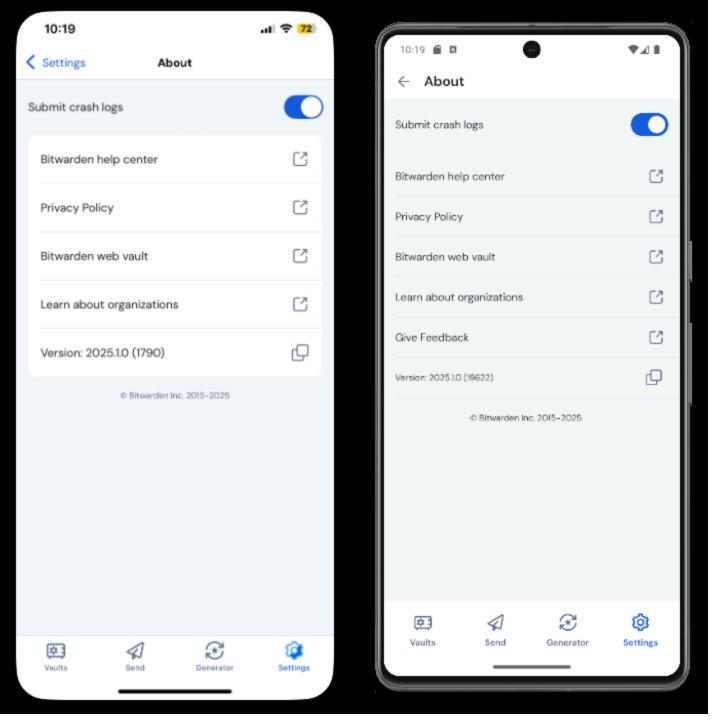
U bitwarden



⇒Mobile app

Navigate to the **\$ Settings** tab and select the **About** option:

D bitwarden



Mobile app version

⇒CLI

To print the current version to the console run the following command:

Bash	
bw -v	